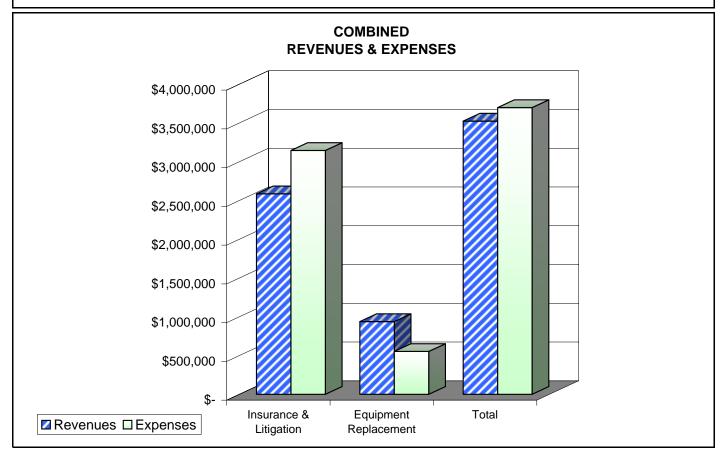
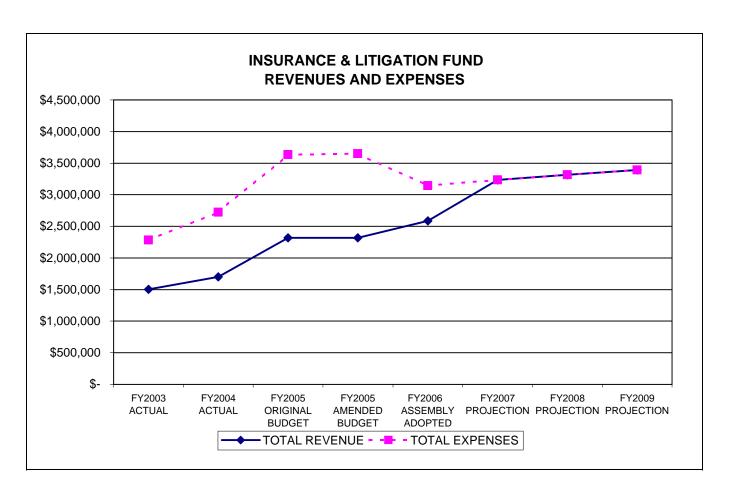
COMBINED REVENUES AND EXPENSES INTERNAL SERVICE FUNDS FISCAL YEAR 2006

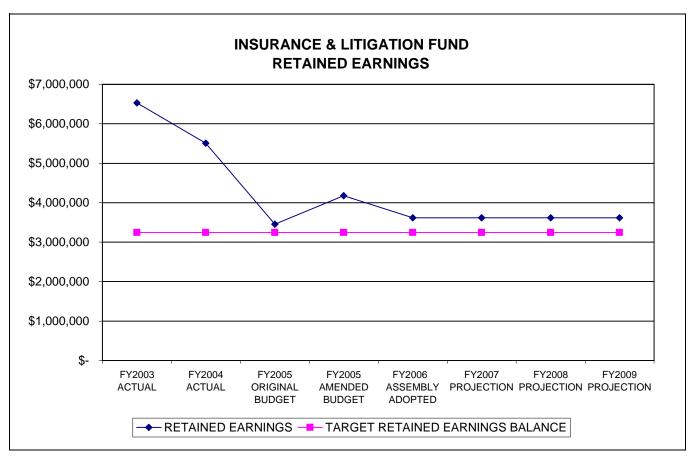
REVENUES:	 SURANCE & ITIGATION	EQUIPMENT REPLACEMENT		TOTAL	
INTEREST REVENUE	\$ 135,753	\$	32,785	\$ 168,538	
CHARGES TO OTHER DEPT'S	2,450,995		575,612	3,026,607	
MISCELLANEOUS REVENUE	 -		30,000	30,000	
	2,586,748		638,397	3,225,145	
OPERATING TRANSFERS FROM: GENERAL FUND	 -		300,000	300,000	
TOTAL REVENUES AND OPERATING OPERATING TRANSFERS	 2,586,748		938,397	3,525,145	
EXPENSES:					
PERSONNEL	405,265		-	405,265	
SUPPLIES	5,400		-	5,400	
SERVICES	2,730,241		553,090	3,283,331	
CAPITAL OUTLAY	 4,973		-	4,973	
TOTAL EXPENSES	3,145,879		553,090	3,698,969	
NET RESULTS FROM OPERATIONS	 (559,131)		385,307	(173,824)	
BEGINNING RETAINED EARNINGS	4,176,634		2,835,192	7,011,826	
RETAINED EARNINGS APPROPRIATED	(559,131)		-	(559,131)	
SURPLUS FROM OPERATIONS	 -		385,307	385,307	
ENDING RETAINED EARNINGS	\$ 3,617,503	\$	3,220,499	\$ 6,838,002	



FUND: 700 INSURANCE AND LITIGATION FUND

FUND BUDGET:	FY2003 ACTUAL	FY2004 ACTUAL	FY2005 ORIGINAL BUDGET	FY2005 AMENDED BUDGET	FY2006 ASSEMBLY ADOPTED	FY2007 PROJECTION	FY2008 PROJECTION	FY2009 PROJECTION
REVENUES: INTEREST REVENUE CHARGES FROM OTHER DEPT'S TOTAL REVENUES:	\$ 252,103 1,251,657 1,503,760	\$ 7,314 1,693,443 1,700,757	\$ 182,000 2,137,039 2,319,039	\$ 179,103 2,137,039 2,316,142	\$ 135,753 2,450,995 2,586,748	\$ 126,613 3,107,760 3,234,373	\$ 126,613 3,187,624 3,314,237	\$ 126,613 3,263,057 3,389,670
EXPENSES: PERSONNEL	244,437	308.034	385,193	399.010	405,265	433.634	457.484	475.783
SUPPLIES SERVICES CAPITAL OUTLAY	3,031 2,013,976 19.853	9,410 2,396,378 8.664	50,200 3,193,438 8,100	50,989 3,188,459 11,915	5,400 2,730,241 4,973	5,500 2,790,167 5,072	5,610 2,845,970 5,173	5,722 2,902,889 5,276
TOTAL EXPENSES: NET RESULTS FROM OPERATIONS	2,281,297	2,722,486	3,636,931	3,650,373	3,145,879	3,234,373	3,314,237	3,389,670
RETAINED EARNINGS APPROPRIATED	777,537	1,021,729	1,317,892	1,334,231	559,131	_		<u>-</u>
EXCESS/(DEFICIT)		-	-	-	-	-	-	
BEGINNING RETAINED EARNINGS	7,310,131	6,532,594	4,773,251	5,510,865	4,176,634	3,617,503	3,617,503	3,617,503
RETAINED EARNINGS APPROPRIATED	(777,537)	(1,021,729)	(1,317,892)	(1,334,231)	(559,131)	-	-	-
SURPLUS FROM OPERATIONS	-	-	-	-	-	-	-	-
ENDING RETAINED EARNINGS	\$ 6,532,594	\$ 5,510,865	\$ 3,455,359	\$ 4,176,634	\$ 3,617,503	\$ 3,617,503	\$ 3,617,503	\$ 3,617,503





FUND: 705 EQUIPMENT REPLACEMENT FUND

FUND BUDGET:	FY2003	FY2004	FY2005 ORIGINAL	FY2005 AMENDED	FY2006 ASSEMBLY	FY2007	FY2008	FY2009
_	ACTUAL	ACTUAL	BUDGET	BUDGET	ADOPTED	PROJECTION	PROJECTION	PROJECTION
REVENUES:								
INTEREST REVENUE	\$ 46,065	. ,	. ,	. ,	. ,		. ,	
CHARGES FROM OTHER DEPT'S	, -	484,412	542,079	542,079	575,612	· · · · · · · · · · · · · · · · · · ·	897,772	906,750
SALE OF FIXED ASSETS	37,192	38,776	30,000	30,000	30,000		30,000	30,000
TOTAL REVENUES:	576,418	525,888	601,479	601,479	638,397	925,311	944,608	1,041,223
OPERATING TRANSFERS FROM:								
GENERAL FUND	-	-	-	-	300,000	-	-	
TOTAL OPERATING TRANSFERS	-	-	-	-	300,000	-	-	-
TOTAL DEVENUES AND								
TOTAL REVENUES AND	570.440	505.000	004 470	004 470	000 007	005.044	044.000	4 0 44 000
OPERATING TRANSFERS	576,418	525,888	601,479	601,479	938,397	925,311	944,608	1,041,223
EXPENSES:								
SERVICES	420.007	274.054	E02.072	E02.072	EE2 000	700.005	907 005	046.075
TOTAL EXPENSES:	439,907 439,907	374,051 374,051	503,072 503,072	503,073 503,073	553,090 553,090	799,995 799,995	807,995 807,995	816,075 816,075
TOTAL EXPENSES.	439,907	374,051	503,072	503,073	553,090	799,995	607,995	610,075
NET RESULTS FROM OPERATIONS	136,511	151,837	98,407	98,406	385,307	125,316	136,613	225,148
NET RESULTS TROM OF ERATIONS	130,311	131,037	30,407	30,400	303,307	123,310	130,013	223,140
RETAINED EARNINGS APPROPRIATED	_	_	_	_	_	_	_	_
RETAINED EXIMINOS AT THOS KINGED								
EXCESS/(DEFICIT)	136,511	151,837	98,407	98,406	385,307	125,316	136,613	225,148
	,	,			555,551	1=0,010	,	,
BEGINNING RETAINED EARNINGS	2,448,438	2,584,949	2,744,215	2,736,786	2,835,192	3,220,499	3,345,815	3,482,428
	2, ,	2,00 .,0 .0	2,,2	2,. 00,. 00	2,000,102	0,220,100	0,0 .0,0 .0	0, 102, 120
RETAINED EARNINGS APPROPRIATED	_	_	_	_	-	_	-	_
SURPLUS FROM OPERATIONS	136,511	151,837	98,407	98,406	385,307	125,316	136,613	225,148
	•	•	,	,		1	,	,
ENDING RETAINED EARNINGS	\$ 2,584,949	\$2,736,786	\$ 2,842,622	\$2,835,192	\$ 3,220,499	\$ 3,345,815	\$ 3,482,428	\$ 3,707,576

